Kaname Matsue; Kyoko Tomoeda

Toward a mathematical analysis for a model of suspension flowing down an inclined plane

In: Karol Mikula (ed.): Proceedings of Equadiff 14, Conference on Differential Equations and Their Applications, Bratislava, July 24-28, 2017. Slovak University of Technology in Bratislava, SPEKTRUM STU Publishing, Bratislava, 2017. pp. 349–358.

Persistent URL: http://dml.cz/dmlcz/703057

Terms of use:

© Slovak University of Technology in Bratislava, 2017

Institute of Mathematics of the Czech Academy of Sciences provides access to digitized documents strictly for personal use. Each copy of any part of this document must contain these *Terms of use*.



This document has been digitized, optimized for electronic delivery and stamped with digital signature within the project *DML-CZ: The Czech Digital Mathematics Library* http://dml.cz

Proceedings of EQUADIFF 2017 pp. 349–358

TOWARD A MATHEMATICAL ANALYSIS FOR A MODEL OF SUSPENSION FLOWING DOWN AN INCLINED PLANE

KANAME MATSUE* AND KYOKO TOMOEDA[†]

Abstract. We consider the Riemann problem of the dilute approximation equations with spatiotemporally dependent volume fractions from the full model of suspension, in which the particles settle to the solid substrate and the clear liquid film flows over the sediment [Murisic et al., J. Fluid. Mech. **717**, 203–231 (2013)]. We present a method to find shock waves, rarefaction waves for the Riemann problem of this system. Our method is mainly based on [Smoller, Springer-Verlag, New York, second edition, (1994)].

 ${\bf Key}$ words. hyperbolic conservation law, Riemann problem, shock wave, rarefaction, suspension, dilute approximation

AMS subject classifications. 03-06, 35L65

1. Introduction. We are concerned here with the two dimensional motion of a suspension flowing down an inclined plane under the effect of gravity. To describe the problem we choose a coordinate system (x, y), where the x-axis is along a plane with a inclination angle α $(0 < \alpha < \frac{\pi}{2})$ and the y-axis is perpendicular to this plane. The motion of suspension is governed by the following partial differential equations

$$\nabla p - \nabla \cdot [\mu(\phi)(\nabla \boldsymbol{u} + \nabla \boldsymbol{u}^{\top})] = \rho(\phi)\boldsymbol{g},$$

$$\partial_t \phi + \boldsymbol{u} \cdot \nabla \phi + \nabla \cdot \boldsymbol{J} = 0,$$

$$\nabla \cdot \boldsymbol{u} = 0, \quad \text{in} \quad 0 < y < h(x, t), \quad t \ge 0.$$
(1.1)

Here $\boldsymbol{u} = (u, v)^{\top}$ is the volume averaged velocity and p is the pressure of fluid and h(x,t) is the total suspension thickness. ϕ is the particle volume fraction and $\boldsymbol{J} = (\boldsymbol{J}_x, \boldsymbol{J}_y)^{\top}$ is the particle flux and $\boldsymbol{g} = g(\sin \alpha, -\cos \alpha)^{\top}$ is the acceleration of gravity. $\mu(\phi)$ is the viscosity of fluid and $\rho(\phi) = \rho_p \phi + \rho_f (1 - \phi)$, where ρ_f and ρ_p are the density of fluid and particles respectively. The boundary condition on the wall is the non-slip and no-penetration condition

$$u = (0,0)^{\top}, \quad \text{at} \quad y = 0.$$
 (1.2)

The dynamical and kinematic conditions on the free surface are

$$(-p\boldsymbol{I} + \mu(\phi)(\nabla \boldsymbol{u} + \nabla \boldsymbol{u}^{\top}))\boldsymbol{n} = 0, \quad \text{at} \quad \boldsymbol{y} = h(\boldsymbol{x}, t),$$

$$\partial_t h + u\partial_x h - \boldsymbol{v} = 0, \quad \text{at} \quad \boldsymbol{y} = h(\boldsymbol{x}, t),$$

$$(1.3)$$

where I is the identity matrix and n is the outward unit normal vectors to the free surface. For the particle fluxes, the no-flux boundary conditions at the wall and free surface are also imposed :

$$J \cdot \boldsymbol{n} = 0, \quad \text{at} \quad y = 0 \text{ and } y = h(x, t).$$
 (1.4)

^{*}Institute of Mathematics for Industry / International Institute for Carbon-Neutral Energy Research (WPI-I²CNER), Kyushu University, Fukuoka 819-0395, Japan, (kmatsue@imi.kyushu-u.ac.jp) [†]Institute for Fundamental Sciences, Setsunan University, Osaka 572-8508, Japan, (to-

moeda@mpg.setsunan.ac.jp)

To explain the mechanisms of suspensions, some approximation equations are derived from the full model (1.1)-(1.4). Murisic et al. [4] derived the dilute approximation equation which is the system of conservation laws :

$$\partial_t h + \partial_x \left(\frac{1}{3}h^3\right) = 0, \tag{1.5}$$

$$\partial_t n + \partial_x \left(\sqrt{\frac{2}{9C}} (nh)^{3/2} \right) = 0, \qquad (1.6)$$

where $C = \frac{2(\rho_p - \rho_f) \cot \alpha}{9(\rho_f K_c)}$ is the buoyancy parameter and K_c is constant and $n = \phi h$. This dilute approximation equation focuses on the settled regime in which particles settle to the solid substrate and the clear liquid film flows over the sediment. In [4], the authors solved (1.5) exactly with the initial data h(x,0) = 1 for $0 \le x \le 1$, h(x,0) = 0 otherwise, and the exact solution for h is given by

$$h(x,t) = \begin{cases} 1 & t \le x \le x_{\ell}, \\ \sqrt{\frac{x}{t}} & 0 < x < \min(t, x_{\ell}), \\ 0 & \text{otherwise,} \end{cases}$$

for $t \ge 0$, where x_{ℓ} denote the liquid front position which is given by $x_{\ell} = 1 + \frac{t}{3}$ for $0 \le t \le \frac{3}{2}$, $x_{\ell} = \left(\frac{9t}{4}\right)^{1/3}$ for $\frac{3}{2} < t$. One of the earlier examples for solution (1.7) is given by Huppert [1] for the flow of a constant volume of viscous fluid down a constant slope. The authors in [4] also obtain the exact solution n of (1.6) with the initial data $n(x,0) = f_0 h(x,0)$ and some given value $f_0 \ll 1$.

Our aim in this paper is to cover the solution of the system (1.5)-(1.6) when the initial volume fraction $\phi(x, 0)$ is a variable satisfying $0 < \phi < 1$. For this system, only exact solutions obtained for the fixed initial volume fraction $\phi(x, 0) = f_0$ are treated in [4]. On the other hand, in mathematical theory, it is known that the general $m \times m$ system of the hyperbolic conservation laws

$$\partial_t U + \partial_x (F(U)) = 0$$

has a discontinuous solution such as a shock wave and a smooth solution such as a rarefaction wave, where $U = (U_1, \dots, U_m)^\top \in \mathbf{R}^m$, $(x, t) \in \mathbf{R} \times \mathbf{R}_+$ and $F(U) = (F_1(U), \dots, F_m(U))^\top$ is a vector-valued function which is C^2 in some open subset $D \subset \mathbf{R}^m$ (see [2], [6]). In order to cover the solution of the system (1.5)–(1.6), we consider the case where the solutions have a discontinuity, and hence we deal with the weak solution of the system which is defined by (2.2) below. Applying mathematical theories established in [2], [6] to the system (1.5)–(1.6), we give a construction method of weak solutions consisting of simple waves such as shock waves and rarefaction waves.

The organization of this paper is as follows. In Section 2, we formulate shock waves and rarefaction waves for the Riemann problem of the system (1.5)-(1.6). In Section 3, we find the admissible shock waves and rarefaction waves in settled regime by using the formula given in Section 2.

2. Preliminaries. We let

$$U = \begin{pmatrix} h \\ n \end{pmatrix}, \quad F(U) = \begin{pmatrix} \frac{1}{3}h^3 \\ \sqrt{\frac{2}{9C}(nh)^{3/2}} \end{pmatrix},$$

so that the system (1.5) and (1.6) can be rewritten in the form

$$\partial_t U + \partial_x (F(U)) = 0. \tag{2.1}$$

It is well known that a solution to conservation laws (2.1) can become discontinuous even if the initial data is smooth. Therefore we treat the weak solution which is defined as follows :

DEFINITION 2.1 ([6]). A bounded measurable function U(x,t) is called a weak solution of the initial-value problem for (2.1) with bounded and measurable initial data U(x,0), provided that

$$\int_0^\infty \int_{\boldsymbol{R}} (U\psi_t + F(U)\psi_x) dx dt + \int_{\boldsymbol{R}} U(x,0)\psi(x,0) dx = 0$$
(2.2)

holds for all $\psi \in C_0^1(\mathbf{R} \times \mathbf{R}_+; \mathbf{R}^2)$. If the weak solution U(x, t) has a discontinuity along a curve x = x(t), the solution U and the curve x = x(t) must satisfy the Rankine-Hugoniot relations (jump conditions)

$$s(U_L - U_R) = F(U_L) - F(U_R), (2.3)$$

where $U_L = U(x(t) - 0, t)$ is the limit of U approaching (x, t) from the left and $U_R = U(x(t) + 0, t)$ is the limit of U approaching (x, t) from the right, and $s = \frac{dx}{dt}$ is the propagation speed of x(t).

We consider the Riemann problem for the conservation laws (2.1) with the initial data called the Riemann data

$$U(x,0) = \begin{cases} U_0 & x < 0\\ U_2 & x > 0 \end{cases}$$
(2.4)

The Jacobian matrix of F at U is

$$DF(U) = \begin{pmatrix} h^2 & 0\\ \sqrt{\frac{1}{2C}n^3h} & \sqrt{\frac{1}{2C}h^3n} \end{pmatrix}$$

and district eigenvalues of DF(U) are

$$\lambda_1(U) = \sqrt{\frac{1}{2C}h^3n}, \quad \lambda_2(U) = h^2.$$
 (2.5)

Here we assume that h and n are real valued function of $(x, t) \in \mathbf{R} \times \mathbf{R}_+$. According to [4], set C = 2.307 and $n = \phi h$, where the particle volume fraction ϕ satisfies $0 \leq \phi < 1$. Under these conditions, the system (2.1) is strictly hyperbolic, i.e., district eigenvalues $\lambda_j(U)$ (j = 1, 2) are real-valued and $\lambda_1(U) < \lambda_2(U)$ holds for any $U \in \Omega$, where $\Omega = \{(h, n) \in \mathbf{R}^2 : h > 0, 0 \leq n < h\}$. The right eigenvectors corresponding to the eigenvalues $\lambda_j(U)$ are

$$r_1(U) = \begin{pmatrix} 0 \\ t_1 \end{pmatrix}, \quad r_2(U) = \begin{pmatrix} h^2 - \sqrt{\frac{1}{2C}h^3n} \\ \sqrt{\frac{1}{2C}n^3h} \end{pmatrix},$$

351

where $t_1 \neq 0$ is a constant. Note that $\nabla \lambda_1 \cdot r_1 = \frac{t_1}{2} \sqrt{\frac{1}{2Cn} h^3} \neq 0$ and $\nabla \lambda_2 \cdot r_2 = 2h(h^2 - \sqrt{\frac{1}{2C}h^3n}) \neq 0$ in Ω , namely, the first and the second characteristic fields are genuinely nonlinear in Ω . In this case, the weak solution will consist of three constant states U_0, U_1, U_2 ; the constant states U_{j-1} and U_j (j = 1, 2) are connected by either shock waves or rarefaction waves (see [2], [6]).

Fix the reference point $U_p = (h_p, n_p)$. We consider right states $U_R = U = (h, n)$ which can be connected to a left state $U_L = U_p$ followed by shock waves or rarefaction waves. If the weak solution has a jump discontinuity between the left state U_p and the right state U, then U must satisfy the Rankine-Hugoniot relation (2.3):

$$s(h - h_p) = \frac{1}{3} \left(h^3 - h_p^3 \right),$$

$$s(n - n_p) = \sqrt{\frac{2}{9C}} \left((nh)^{3/2} - (n_p h_p)^{3/2} \right).$$
(2.6)

Eliminating s from these equations, we obtain

$$(n - n_p) \left(h^2 + hh_p + h_p^2\right) = \sqrt{\frac{2}{C}} \left((nh)^{3/2} - (n_p h_p)^{3/2}\right)$$

whose graph is called the *Hugoniot locus*. In order to pick up physically relevant solutions, we further require the following k-entropy inequalities (k = 1, 2)

$$s < \lambda_1(U_p), \quad \lambda_1(U) < s < \lambda_2(U), \quad (1-\text{entropy inequality}),$$

$$\lambda_1(U_p) < s < \lambda_2(U_p), \quad \lambda_2(U) < s, \quad (2-\text{entropy inequality}),$$

which in this case reads

$$\sqrt{\frac{1}{2C}h^3n} < s < \min\left\{\sqrt{\frac{1}{2C}h_p^3n_p}, h^2\right\}, \quad (1\text{-entropy inequality}), \quad (2.7)$$

$$\max\left\{\sqrt{\frac{1}{2C}}h_p^3 n_p, h^2\right\} < s < h_p^2, \quad \text{(2-entropy inequality)}, \quad (2.8)$$

where s is the speed of discontinuity

$$s = \left(\frac{2}{81C}\right)^{1/4} \sqrt{\frac{(h^2 + hh_p + h_p^2)\left((nh)^{3/2} - (n_ph_p)^{3/2}\right)}{n - n_p}}$$

If U satisfies (2.6) and (2.7), then U can be connected to U_p from the right followed by a 1-shock wave. Since the system (2.1) is strictly hyperbolic, it is clear that $\sqrt{\frac{1}{2C}h^3n} < h^2$. Thus the 1-shock curve is given by

$$S_1(U_p) = \{(h,n) : (n-n_p)\left(h^2 + hh_p + h_p^2\right) = \sqrt{\frac{2}{C}}\left((nh)^{3/2} - (n_ph_p)^{3/2}\right),$$

$$h^3n < h_p^3n_p\}.$$
(2.9)

Similarly, U can be connected to U_p from the right followed by a 2-shock wave, provided U satisfies (2.3) and (2.8). This curve is called the 2-shock curve, which is given

352

$$S_2(U_p) = \{(h,n) : (n-n_p)\left(h^2 + hh_p + h_p^2\right) = \sqrt{\frac{2}{C}}\left((nh)^{3/2} - (n_ph_p)^{3/2}\right),$$

$$h < h_p\}. (2.10)$$

We consider candidates of right states $U_R = U = (h, n)$ which can be connected to a given left state $U_L = U_p = (h_p, n_p)$ followed by a *rarefaction wave*. Here we note that the condition for (physically relevant) rarefaction waves is that the corresponding eigenvalue (speed) λ increases from the left to the right side of the wave (see [6]), that is

$$\lambda(U_p) < \lambda(U). \tag{2.11}$$

The Riemann problem (2.1), (2.4) are invariant under the scaling $(x, t) \mapsto (\eta x, \eta t)$ for all $\eta > 0$. Therefore we seek self-similar solutions of the form $U(x, t) \equiv U(\frac{x}{t})$. If we let $\xi = \frac{x}{t}$, then we see that $U(\xi)$ satisfies the ordinary differential equation

$$(DF(U) - \xi)d_{\xi}U = 0,$$

where $d_{\xi} = \frac{d}{d\xi}$. If $d_{\xi}U \neq 0$, then ξ is the eigenvalue for DF(U) and $d_{\xi}U$ is the corresponding eigenvector. Since DF(U) has two real and distinct eigenvalues $\lambda_1 < \lambda_2$, there exist two families of rarefaction waves, 1-rarefaction waves and 2-rarefaction waves. For 1-rarefaction waves, the eigenvector $d_{\xi}U = (d_{\xi}h, d_{\xi}n)^{\top}$ satisfies

$$(-\lambda_1(U)\mathbf{I} + DF(U))d_{\xi}U = \begin{pmatrix} -\sqrt{\frac{1}{2C}h^3n} + h^2 & 0\\ \sqrt{\frac{1}{2C}n^3h} & 0 \end{pmatrix} \begin{pmatrix} d_{\xi}h\\ d_{\xi}n \end{pmatrix} = \begin{pmatrix} 0\\ 0 \end{pmatrix}$$

which gives $d_{\xi}h = 0$. Since $d_{\xi}n \neq 0$, we have

$$\frac{dh}{dn} = 0.$$

We integrate this to obtain the curve passing all possible U connected to U_p followed by a 1-rarefaction wave. This curve is called the 1-rarefaction curve, which is in our case given by

$$R_1(U_p) = \{(h, n) : h = h_p, \ n > n_p\},$$
(2.12)

where $n > n_p$ comes from $\lambda_1(U_p) < \lambda_1(U)$.

For 2-rarefaction waves, the eigenvector $d_{\xi}U$ satisfies

$$(-\lambda_2(U)\mathbf{I} + DF(U))d_{\xi}U = \begin{pmatrix} 0 & 0\\ \sqrt{\frac{1}{2C}n^3h} & -h^2 + \sqrt{\frac{1}{2C}h^3n} \end{pmatrix} \begin{pmatrix} d_{\xi}h\\ d_{\xi}n \end{pmatrix} = \begin{pmatrix} 0\\ 0 \end{pmatrix},$$

which gives

$$\frac{dh}{dn} = \frac{h^2 - \sqrt{\frac{1}{2C}h^3n}}{\sqrt{\frac{1}{2C}n^3h}} = \left(\sqrt{2C}\sqrt{\frac{h}{n}} - 1\right)\frac{h}{n}.$$

We can solve this ordinary differential equation, the solution is given by

$$h = \frac{n}{(\sqrt{\frac{C}{2}} - e^A n)^2},$$

where e^A is the constant of integration. When the solution takes $U_p = (h_p, n_p)$, the constant e^A is determined as $\frac{1}{n_p}(\sqrt{\frac{C}{2}} - \sqrt{\frac{n_p}{h_p}})$ then the special solution is obtained as

$$h = \frac{n n_p^2}{\left(n \sqrt{\frac{n_p}{h_p}} - (n - n_p) \sqrt{\frac{C}{2}}\right)^2}$$

The graph of this function is called the 2-rare faction curve consisting of U which can be connected from the left state U_p by a 2-rarefaction wave. We denote by

$$R_2(U_p) = \{(h,n) : h\left(n\sqrt{\frac{n_p}{h_p}} - (n-n_p)\sqrt{\frac{C}{2}}\right)^2 = n n_p^2, \ h > h_p\}, \quad (2.13)$$

where the condition $h_p < h$ comes from $\lambda_2(U_p) < \lambda_2(U)$.

3. Admissble weak solutions for the settled regime. In this section we construct weak solutions of Riemann problem (2.1), (2.4) by substituting the values corresponding to the settle regime into the curves given in the previous section. We tackle the Riemann problem for situations wherein $h < h_p$ and $h > h_p$ representing a step-down and step-up function, respectively.

We begin with finding admissible wave curves connecting from the fixed left state U_0 to the right states U = (h, n) when $h < h_0$. We set $U_0 = (h_0, n_0) = (1, 0.1)$ and C = 2.307, which are used in [4]. Then the Hugoniot locus becomes the set

$$S(U_0):\left\{ (n-0.1)\left(h^2+h+1\right) = \sqrt{\frac{2}{2.307}}\left((nh)^{3/2}-(0.1)^{3/2}\right) \right\},\qquad(3.1)$$

while the 1-entropy inequality and the 2-entropy inequality are as follows, respectively :

$$\sqrt{\frac{1}{4.614}h^3n} < s < \min\left\{\sqrt{\frac{1}{46.14}}, h^2\right\},\tag{3.2}$$

$$\max\left\{\sqrt{\frac{1}{46.14}}, h^2\right\} < s < 1, \tag{3.3}$$

where

$$s = \left(\frac{2}{186.867}\right)^{1/4} \sqrt{\frac{(h^2 + h + 1)\left((nh)^{3/2} - (0.1)^{3/2}\right)}{n - 0.1}}.$$
 (3.4)

We note that inequalities (3.2), (3.3) are equivalent to the following inequalities :

$$s - \sqrt{\frac{1}{4.614}h^3n} > 0$$
 and $s - \min\left\{\sqrt{\frac{1}{46.14}}, h^2\right\} < 0,$ (3.5)

$$s - \max\left\{\sqrt{\frac{1}{46.14}}, h^2\right\} > 0 \quad \text{and} \quad s - 1 < 0.$$
 (3.6)

354

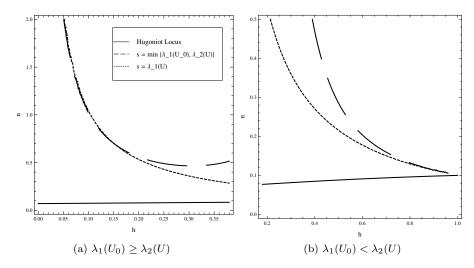


Fig. 3.1: Hugoniot locus and the 1-entropy inequality. We plot the Hugoniot locus (3.1) and implicit functions $s = \lambda_1(U)$ and $s = \min\{\lambda_1(U_0), \lambda_2(U)\}$, where $\lambda_1(U) = \sqrt{\frac{1}{4.614}h^3n}, \ \lambda_1(U_0) = \sqrt{\frac{1}{46.14}}, \ \lambda_2(U) = h^2$. The solid, dashed and dotted curves represent the Hugoniot locus (3.1), $s = \min\{\lambda_1(U_0), \lambda_2(U)\}$ and $s = \lambda_1(U)$ respectively.

We shall examine whether there exists (h, n) satisfying (3.1) and (3.5) with phase portraits. In Figure 3.1 we plot the Hugoniot locus (3.1) and the implicit functions $s = \sqrt{\frac{1}{4.614}h^3n}$ and $s = \min\{\sqrt{\frac{1}{46.14}}, h^2\}$, which is $s = h^2$ for the case $\sqrt{\frac{1}{46.14}} \ge h^2$ (Figure 3.1(a)) and $s = \sqrt{\frac{1}{46.14}}$ for the case $\sqrt{\frac{1}{46.14}} < h^2$ (Figure 3.1(b)). Two dashed lines in Figure 3.1 show the upper bound and lower bound for the inequality (3.5), which means that every point (h, n) within the open region between the upper graph $s = \min\{\sqrt{\frac{1}{46.14}}, h^2\}$ and the lower graph $s = \sqrt{\frac{1}{4.614}h^3n}$ satisfies (3.5). As can be seen from the figure, (h, n) satisfying the Rankine-Hugoniot relation (3.1) does not belong to the region that the 1-entropy inequality (3.5) holds. Thus, the weak solution does not admit 1-shock waves.

Similarly, we examine whether there exists a (right) state (h, n) satisfying (3.1) and (3.6). In Figure 3.2 we plot the Hugoniot locus (3.1) and the implicit functions s = 1 and $s = \max\{\sqrt{\frac{1}{46.14}}, h^2\}$. When $\sqrt{\frac{1}{46.14}} \ge h^2$, every point (h, n) satisfying the Rankine-Hugoniot relation (3.1) does not belong to the region between the upper graph s = 1 and the lower graph $s = h^2$ (Figure 3.2(a)). On the other hand, when $\sqrt{\frac{1}{46.14}} < h^2$, the Hugoniot locus $S(U_0)$ belongs to the region between the upper graph s = 1 and the lower graph $s = \sqrt{\frac{1}{46.14}}$ (Figure 3.2(b)), which means that there exists (h, n) satisfying both (3.1) and (3.6). Thus, when $\sqrt{\frac{1}{46.14}} < h^2$, the 2-shock wave exists and the 2-shock curve is given by (3.1) for h < 1.

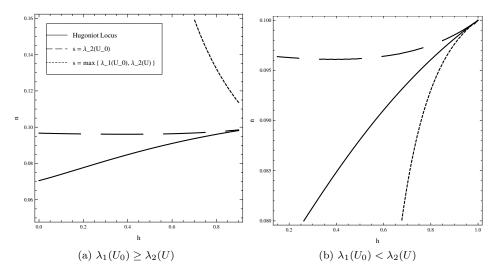


Fig. 3.2: Hugoniot locus and the 2-entropy inequality. In this figure we plot the Hugoniot locus (3.1) and implicit functions $s = \lambda_2(U_0)$ and $s = \max\{\lambda_1(U_0), \lambda_2(U)\}$, where $\lambda_1(U_0) = \sqrt{\frac{1}{46.14}}, \lambda_2(U_0) = 1, \lambda_2(U) = h^2$. The solid, dashed and dotted lines represent the Hugoniot locus (3.1), $s = \lambda_2(U_0)$ and $s = \max\{\lambda_1(U_0), \lambda_2(U)\}$ respectively.

As a example, we take $U_2 = (0.2, n_{2,s})^{-1}$, where $n_{2,s}$ is the solution of

$$1.24 (n_{2,s} - 0.1) = \sqrt{\frac{2}{2.307}} \left((0.2 \, n_{2,s})^{3/2} - (0.1)^{3/2} \right), \tag{3.7}$$

which is exactly the equation (3.1) with $U = U_2$. Then the left state $U_0 = (1, 0.1)$ and the right state U_2 is connected by a single 2-shock wave. In the range h < 1, (2.9) and (2.10) make no sense as 1-shock wave and 2-shock wave by the entropy inequalities, respectively.

Similarly, we find admissible wave curves in the case $h > h_0$. Fix $U_0 = (h_0, n_0) = (0.4, 0.08)$ and C = 2.307, and we plot the 1-rarefaction curve and 2-rarefaction curve, which are given as follows, respectively :

 $(0, 00)^2$

$$h = 0.4,$$
 $n > 0.08,$ (3.8)

$$h = \frac{n(0.08)^2}{\left(n\sqrt{0.2} - (n - 0.08)\sqrt{\frac{2.307}{2}}\right)^2}, \quad h > 0.4,$$
(3.9)

which means that (3.8) makes no sense as 1-rarefaction ², but (3.9) makes sense as 2-rarefaction by (2.11).

¹Using Newton's method, a sample of the approximate solution for equation (3.7) is obtained as $n_{2,s} = 0.0777100325$. ²When $h \neq h_p$, which is typical as phenomena of fluid motion [3], 1-rarefaction waves do not

²When $h \neq h_p$, which is typical as phenomena of fluid motion [3], 1-rarefaction waves do not exist. On the other hand, if we admit $h = h_p$, a 1-rarefaction wave connecting (h_p, n_p) and (h_p, n) with $n_p < n < h_p$ is also admitted.

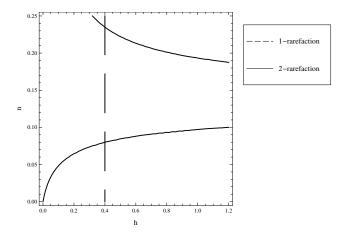


Fig. 3.3: In this figure we plot a graph of two rarefaction wave curves (3.8) and (3.9). The dashed and solid lines represent the 1-rarefaction wave curve (3.8) and the 2-rarefaction wave curve (3.9) respectively.

w_1	w_2	appear	w_1	w_2	appear
		ance			ance
1-rarefaction		Δ	1-shock wave	1-rarefaction	×
1-rarefaction	2-rarefaction	Δ	1-shock wave	2-rarefaction	×
1-rarefaction	1-shock wave	Х	1-shock wave		×
1-rarefaction	2-shock wave	×	1-shock wave	2-shock wave	×
2-rarefaction	1-rarefaction	×	2-shock wave	1-rarefaction	×
2-rarefaction		0	2-shock wave	2-rarefaction	×
2-rarefaction	1-shock wave	×	2-shock wave	1-shock wave	×
2-rarefaction	2-shock wave	×	2-shock wave		0

Table 3.1: Combination of solutions to appearance. w_i (i = 1, 2) denote the simple wave in the *i*-characteristic field.

As an example, we take $U_2 = (1.0, n_{2,r})^3$, where $n_{2,r}$ is the solution of

$$0.08\sqrt{n_{2,r}} + (n_{2,r} - 0.08)\sqrt{\frac{2.307}{2}} = n_{2,r}\sqrt{0.2}.$$
(3.10)

Then the left state $U_0 = (0.4, 0.08)$ and the right state U_2 is connected by a single 2-rarefaction wave.

Our argument is summarized in Table 3.1. Following the terminology "allowed sequence" of waves in [5], wave sequences consisting of shocks and rarefactions associated with *identical* characteristic fields are excluded.

4. Conclusions. In this paper we have dealt with a Riemann problem for the system of conservation laws (1.5)-(1.6) which is derived from the dilution approxima-

³Using Newton's method, a sample of the approximate solution for equation (3.10) is obtained as $n_{2,r} = 0.0972723141$.

tion of a suspension flow on an incline as a mathematical model in the settled regime. Murisic et al. [4] dealt only with a exact solution for the system (1.5)-(1.6), when the initial volume fraction is fixed as $\phi(x,0) \equiv f_0$ for some given $f_0 \ll 1$. On the other hand, we aim at covering the solution of this system when the initial volume fraction $\phi(x,0)$ is a variable satisfying $0 < \phi < 1$. In Sections 2 and 3, we show that the weak solution of this Riemann problem is connected by a single 2-rarefaction wave from the left state $U_0 = (h_0, n_0)$ to the right state $U_2 = (h_2, n_2)$ when $h_0 < h_2$, and connected by a single 2-shock wave when $h_0 > h_2$. To illustrate one example of these wave curves, we impose the initial conditions as follows,

$$U^{r}(x,0) = \begin{cases} U_{0} = (0.4, 0.08) & x < 0\\ U_{2} = (1.0, n_{2,r}) & x > 0 \end{cases}, \qquad U^{s}(x,0) = \begin{cases} U_{0} = (1.0, 0.1) & x < 0\\ U_{2} = (0.2, n_{2,s}) & x > 0 \end{cases},$$

where $n_{2,s}$ and $n_{2,r}$ is the solution of (3.7) and (3.10) respectively. We take the values of $U^r(x,0)$ and $U^s(x,0)$ to satisfy the ranges $0 \le h \le 1$ and $0 \le n \le 0.1$ of the exact solution handled in [4]. With the Riemann data $U^r(x,0)$, the weak solution consists of a single 2-rarefaction wave whose curve is shown in Figure 3.3. With the Riemann data $U^s(x,0)$, the weak solution consists of a single 2-shock wave whose curve is shown in Figure 3.2(b). The construction method given in Sections 2 and 3 may also be useful for other suspension models even if the initial volume fraction ϕ depends on x. The correspondence between rarefaction wave and shock wave obtained from (1.5)-(1.6) and experimental results in [4], as well as solutions of (general) initial value problems discussed there, will be a next issue.

5. Acknowledgements. This work is supported by 2017 IMI Joint Use Research Program CATEGORY "Short-term Visiting Researcher" in Institute of Mathematics for Industry, Kyushu University. KM was partially supported by Program for Promoting the reform of national universities (Kyushu University), Ministry of Education, Culture, Sports, Science and Technology (MEXT), Japan, World Premier International Research Center Initiative (WPI), MEXT, Japan and JSPS Grant-in-Aid for Young Scientists (B) (No. JP17K14235). We finally would like to thank the reviewer for providing us with helpful comments to correct this paper and to think of successive studies.

REFERENCES

- H. Huppert. Flow and instability of a viscous current down a slope. Nature, 300 427–429, (1982).
- [2] P. D. Lax, Hyperbolic system of conservation laws II, Comm. Pure Appl. Math. 10 537–566, (1957).
- [3] A. Mavromoustaki, A. L. Bertozzi, Hyperbolic systems of conservation laws in gravity-driven, particle-laden thin-film flows, Journal of Engineering Mathematics 88 29–48, (2014).
- [4] N. Murisic, B. Pausader, D. Peschka, A. L. Bertozzi, Dynamics of particle settling and resuspension in viscous liquids, J. Fluid Mech. 717 203–231, (2013).
- [5] S. Schecter, D. Marchesin, B. J. Plohr, Structurally stable Riemann solutions, J. Differential Equations 126 no. 2, 303–354, (1996).
- [6] J. Smoller, Shock waves and reaction-diffusion equations, 258 of Grundlehren der Mathematischen Wissenschaften (Fundamental Principles of Mathematical Sciences). Springer-Verlag, New York, second edition, (1994).